# Wolfe Street Entrance

to

Wilmer Eye Institute





Step 1. Enter at Johns Hopkins Wolfe Street Entrance



Proceed through sliding glass doors to enter hospital


# Step 2. Check in at Hospital Reception Desk





After checking in at hospital reception, proceed straight along right side of the reception desk


### Step 3. Proceed Straight toward open double doors






Proceed straight, passing cafeteria and courtyard, and make a left through open double doors


# Step 4. Proceed on Concourse






Proceed straight on concourse towards Wilmer Eye Institute, passing Wilmer Portrait Room

#### Step 5. Enter doorway marked Wilmer Eye Institute





Continue straight and Wilmer Eye Institute entrance will be located on your right near the brick wall